

Journal of Economics, Management and Trade

Volume 29, Issue 10, Page 77-88, 2023; Article no.JEMT.105399 ISSN: 2456-9216

(Past name: British Journal of Economics, Management & Trade, Past ISSN: 2278-098X)

IT Alignment and Performance: A Study in UAE Higher Education Institutions

Manal Mane Salmeen Alobthani a*, Norain Binti Ismail a and Nusaibah Binti Mansor a

^a Faculty of Technology Management and Technopreneurship, Universiti Teknikal Malaysia Melaka, Malaysia.

Authors' contributions

This work was carried out in collaboration among all authors. All authors read and approved the final manuscript.

Article Information

DOI: 10.9734/JEMT/2023/v29i101144

Open Peer Review History:

This journal follows the Advanced Open Peer Review policy. Identity of the Reviewers, Editor(s) and additional Reviewers, peer review comments, different versions of the manuscript, comments of the editors, etc are available here:

https://www.sdiarticle5.com/review-history/105399

Received: 04/07/2023 Accepted: 08/09/2023 Published: 16/09/2023

Original Research Article

ABSTRACT

Purpose: This study investigates the impact of IT alignment on institutional performance in United Arab Emirates (UAE) higher education institutions. Moreover, the study adopts a theoretical framework of IT alignment in education, encompassing IT governance, IT competence, IT communications, IT partnership, IT scope, and architecture, as well as IT skills, in an effort to explore the aforementioned components' impact on the performance of higher education institutions, in particular Zaid University.

Design/Methodology/Approach: Using a cross-sectional approach, data are gathered from 310 Zaid University employees through a questionnaire strategy and analyzed using partial least squares under structural equation modeling to explore the relationships among IT alignment components, IT flexibility, and institutional performance.

Findings: The study reveals a significant positive effect of IT alignment, while IT flexibility moderates the relationship between IT alignment components and institutional performance.

Research, Practical & Social Implications: This study contributes to IT literature, by highlighting the role of IT in enhancing institutional performance, emphasizing the importance of IT governance

*Corresponding author: E-mail: m061910082 @student.utem.edu.my;

J. Econ. Manage. Trade, vol. 29, no. 10, pp. 77-88, 2023

and competence at the senior management level. It offers practical and social implications for leveraging IT to improve the quality of education and work efficiency.

Originality/Value: This study advances the understanding of IT alignment in education, showcasing its positive impact on institutional performance and the interplay between senior management IT competency and IT-business alignment. Additionally, it enriches the existing body of knowledge on IT governance through empirical insights garnered from practical investigations.

Keywords: IT alignment components; institutional performance; IT flexibility; education institutions.

1. INTRODUCTION

Since the beginning of the 20th century, higher education has played a significant role in driving economic and social growth in societies [1]. However, the landscape of higher education is not without challenges. Factors such as an unpredictable economy, technological advancements, increasing student demand, and the need for lifelong learning have forced higher education institutions (HEIs) to navigate a steep learning curve [2,3]. Addressing these specific challenges is crucial to meeting the evolving needs of individuals and communities [4]. Consequently, countries worldwide are striving to develop their educational systems by attracting, supporting, and retaining academic employees, as well as offering flexible programmes and opportunities to meet student demands.

In the United Arab Emirates (UAE), the higher education sector comprises 118 institutions, which must be recognized by the Commission for Academic Accreditation (CAA), a part of the Ministry of Education [5]. While some institutions operate under the CAA, others are governed by individual Emirates and their respective free zones. However, the low performance of UAE higher education institutions has been attributed to the lack of correct management between information technology (IT) practices and management [6]. Bridging gap is crucial to accelerate the performance of UAE higher education institutions.

Hence, IT alignment, although essential, can introduce complexity in university service delivery and requires proper handling. Despite efforts of investing to IT integration, challenges remain in effectively linking technology with educational activities and administrative [7,4]. Moreover, issues such as the quality of ICT infrastructure, internet connectivity, and inadequate IT skills have hindered IT alignment in higher education institutions, including those in the UAE [7]. Additionally, despite receiving training, existing IT systems are not fully utilized because users lack fundamental IT competence. This deficiency in basic IT skills prevents them from effectively navigating and utilizing the functionalities offered by these systems. As a result, the potential benefits and efficiencies that these systems are designed to provide remain unrealized. This highlights the importance of addressing not only specialized training but also the foundational IT skills of users to ensure optimal utilization of IT resources within an organization.

The significance of this study is underscored by absence of definitive techniques for the establishing and assessing alignment between IT and institutional performance in Higher Education Institutions (HEIs), along with the requirement for context-specific adaptations. While a variety of models frameworks exist to and technology integration in HEIs, there's a lack of clarity, completeness, and prioritization in selecting techniques [8]. Additionally, many of these models need customization to suit unique industry characteristics, such as the higher education sector in the UAE.

This research aims to address these gaps by clear quidance, comprehensive approaches, and tailored insights that contribute to effective technology deployment strategies, ultimately enhancing institutional performance within the UAE's higher education landscape. Consequently, the study investigates the alignment between information technology and institutional performance in UAE higher education institutions, filling the gaps in existing literature. By examining IT alignment within the unique context of the UAE higher education the study aims to develop contextualized IT model that can effectively guide implementation processes in institutions. It also addresses the significant challenge of misalignment between IT and institutional services, highlighting the need for a clear alignment model to enhance integration and ultimately improve institutional performance.

2. LITERATURE REVIEW

Inovative technology (IT) alignment has been recognised as a contributing factor to institutional performance by all day service delivery [9,10]. Evaluating the the necessity and appropriateness of IT investments, it correlates with the level of instutional performance and its values [11]. Effective IT alignment relies on alignment practises, which vary across corporate organisations and higher education institutions The nature and environment of an organisation also influence the metrics for institutional performance that lead to effective IT alignment.

Universities worldwide are integrating IT systems to improve the quality and value of teaching, learning, research, and administration, as information and communication technologies (ICTs) play a crucial role in supporting innovation. Aligning IT with university services is essential to ensuring that IT investments contribute value and enhance institutional performance. It is imperative for universities to implement specific IT-institutional alignment practises across all units to improve both academic and administrative performance. This alignment should be maintained at a high level during the IT integration process within university services [4,12,13].

The integration of IT into service delivery requires alignment in social, cultural, intellectual, and structural dimensions, considering organisation's distinct goals, institutional structure, employee diversity, and socio-cultural viewpoints. By addressing these dimensions, the chosen IT systems can enhance overall university performance when aligned with IT governance procedures [14].

Institutions of higher education achieve their mission and goals by efficiently integrating IT systems to perform both managerial and [15]. The academic tasks performance measurement framework for universities encompasses managerial and academic indicators that are closely related to the institution's mission and objectives [16]. Managerial functions involve resource management, such as staff, institutional data, and ICT infrastructure, while academic functions encompass teaching, learning, and research activities. Therefore, assessing performance in higher education institutions requires considering both academic and managerial components, including indicators, such as graduate career placement, institutional rankings, and the quality and quantity of ICT infrastructure [17].

Effectiveness and efficiency are the primary elements used to measure institutional performance in universities, with effectiveness gauged by comparing service results to the institution's aims, and efficiency, reflecting on links between inputs and outcomes [18,19]. Consequently, institutional performance-related IT alignment policies significantly influence what an organisation achieves (effectiveness) and how successfully associated activities are carried out (efficiency) through IT adoption and usage [19]. The alignment between institutional mission. plans, structure, and activities and IT mission. plans, structure, and activities determines the level of IT integration success in higher education institutions. Based on the earlier arguments presented, the following research hypotheses are proposed:

- H1. There is a relationship between IT communications and institutional performance.
- H2. There is a relationship between IT competence measurement and institutional performance.
- H3. There is a relationship between IT governance and institutional performance.
- H4. There is a relationship between IT partnership and institutional performance.
- H5. There is a relationship between IT scope & architecture and institutional performance.
- H6. There is a relationship between IT skills and institutional performance.
- H7. IT flexibility moderates the relationship between IT communications and institutional performance.
- H8. IT flexibility moderates the relationship between IT competence and institutional performance.
- H9. IT flexibility moderates the relationship between IT governance and institutional performance.
- H10. IT flexibility moderates the relationship between IT partnership and institutional performance.
- H11. IT flexibility moderates the relationship between IT scope & architecture and institutional performance.
- H12. IT flexibility moderates the relationship between IT skills and institutional performance.

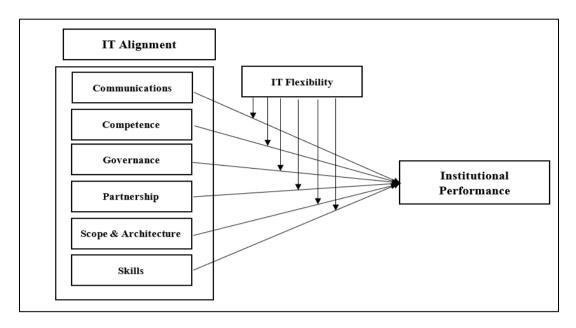


Fig. 1. Conceptual framework
Source: Prepared by the authors (2023)

These research hypotheses are formulated based on the understanding that IT alignment, encompassing various factors such communication, competence measurement, governance, partnership, scope and architecture, and skills, plays a critical role in determining institutional performance in higher education institutions (HEIs). The proposed hypotheses aim to investigate the relationships between these IT alignment factors and institutional performance in HEIs. Additionally, the role of IT flexibility as a moderating factor is examined to determine its impact on the relationship between IT alignment factors and institutional performance.

2.1 Conceptual Framework

The framework depicted in Fig. 1 illustrates the independent variables, the moderator factor, and the dependent variables. The conceptual framework presented below draws inspiration from previous literature on performance in higher education institutions [17,19,20]. This framework provides a clear depiction of how the proposed hypotheses interrelate with each other, serving as the main input for this study.

3. METHODOLOGY

A questionnaire was created based on prior literature to collect data from Zayed University employees in the United Arab Emirates. The questionnaire used a structured format with listing and rating questions. Statements for

independent variables were adopted from maturity criteria. strategic alignment dependent variables were based on higher education performance. A Likert scale was used for respondents' agreement or disagreement. The sample size of 310 employees was determined through random sampling. questionnaire was delivered by hand for a higher response rate and data collection efficiency. Hand-delivering the questionnaire was chosen to maximize response rates and data collection efficiency. Direct contact with respondents builds trust, increases participation, and allows for realtime clarification of questions. This approach also emphasizes the study's importance minimizes potential delays associated with other methods like email or mail.

4. RESULTS AND DISCUSSION

The result and discussion section of the quantitative study on Zayed University employees in the United Arab Emirates presented a comprehensive analysis of the collected data, highlighting significant insights into the impact of IT alignment factors on institutional performance and the moderating role of IT flexibility.

4.1 Demographic Analysis

The demographic characteristics of the respondents who participated in the study are presented in Table 1. The gender distribution

among the participants indicated that 41.4% (n=128) identified as male, while 58.6% (n=182) identified as female. Regarding age composition, the participants were categorised into four groups. Within the sample, 16.8% (n=52) fell within the 18-25 age range, 23.9% (n=74) were between 26-35 years old, 36.1% (n=112) fell within the 36-45 age range, and 23.2% (n=72) were 46 years of age or older. In terms of educational attainment, the majority participants held a master's degree, accounting for 31.1% (n=96) of the sample. Participants with a high school degree represented 12.6% (n=39) of the respondents, while 18.3% (n=56) held a diploma degree. Additionally, 29.1% (n=90) of the respondents held a bachelor's degree, and (n=29) possessed a PhD degree. participants' Furthermore. the professional experience spanned various time periods, with 12.7% (n=39) having less than 1 to 3 years of experience, 20.8% (n=64) having 3 to 5 years of experience, and the majority, 66.5% (n=207), having more than 5 years of experience. It is noteworthy that a significant proportion of the respondents possessed extensive professional experience. There were no denials in responding to the request for participation, resulting in a 100% acceptance rate. This information has been duly reported to reflect the willingness of all recipients to engage in the study.

4.2 Measurement Model Evaluation

Reliability refers to the extent to which a variable produces consistent and accurate measurements across different measures. It reflects the level of consistency between a variable or set of variables and its intended purpose. In this study,

internal consistency reliability was estimated using Cronbach's alpha correlation coefficient. The following thresholds were used to assess the reliability: excellent (α >0.9), good (0.7< α <0.9), acceptable (0.6< α <0.7), poor (0.5< α <0.6), and unacceptable (α <0.5).

Table 2 illustrates that all variables (communications, competence/value measurement. structure/governance. partnership. technology scope & architecture, skills, IT flexibility, and institutional performance) have values above 0.5, indicating a correlation among the variables. The Cronbach's alpha values ranged from 0.718 to 0.904, while the composite reliability values ranged from 0.800 to 0.946. Moreover, it is evident that the composite reliability, factor loadings, and Cronbach's alpha for each construct surpass the required threshold, indicating the reliability of the measurements. The factor loading test revealed second item for the variable "communication" had the lowest loading of 0.524, whereas the fourth item for the variable "competence/value measurement" had highest loading of 0.934.

Moreover, convergent validity, a subtype of construct validity, was assessed using the average variance extracted (AVE). When the AVE value exceeds 0.5, it indicates good construct validity for the variable. Table 2 demonstrates that the variables (communications, competence/value measurestructure/governance, ment, partner-ship, technology scope & architecture, skills, IT flexibility, and institutional performance) obtained acceptable AVE values ranging from 0.539 to 0.676.

Table 1. Profile of respondents (N = 310)

	n	%		n	%
Gender			Education Level		
Male	128	41.4	High school	39	12.6
Female	182	58.6	Diploma	56	18.3
Total	310	100.0	Bachelor	90	29.1
			Master	96	31.1
			PhD	29	8.9
			Other	0	0
			Total	310	100.0
Age			Experience		
18-25	52	16.8	Below 1 year	0	0
26-35	74	23.9	1-3 years	39	12.7
36-45	112	36.1	3- 5 years	64	20.8
46 and above	72	23.2	5 years and above	207	66.5
Total	310	100.0	Total	310	100.0

Source: SPSS V.25 output prepared by the authors (2023)

Table 2. Measurement model evaluation

Construct	Items	Loading >0.5	CA >0.7	CR >0.7	AVE >0.5
Communications	C1	0.699	0.904	0.891	0.662
	C2	0.524			
	C3	0.594			
	C4	0.812			
Structure / Governance	SG1	0.850	0.785	0.814	0.594
	SG2	0.842			
	SG3	0.758			
	SG4	0.665			
Competence / Value measurement	CVM1	0.701	0.846	0.809	0.628
•	CVM2	0.682			
	CVM3	0.780			
	CVM4	0.934			
Technology Scope & Architecture	TSA1	0.768	0.818	0.866	0.622
	TSA2	0.716			
	TSA3	0.806			
	TSA4	0.820			
Skills	S1	0.700	0.718	0.946	0.946 0.653
	S2	0.737			
	S3	0.677			
	S4	0.675			
	S5	0.789			
	S6	0.904			
Partnership	P1	0.856	0.793	0.800	0.645
•	P2	0.624			
	P3	0.769			
IT Flexibility	ITF1	0.787	0.877	0.825	0.539
•	ITF2	0.883			
	ITF3	0.673			
	ITF4	0.684			
	ITF5	0.726			
	ITF6	0.696			
	ITF7	0.729			
Institutional Performance	IP1	0.786	0.844	0.813	0.676
	IP2	0.795			
	IP3	0.733			
	IP4	0.798			

Source: SmartPLS V.3.9 output prepared by the authors (2023)

Note: CA= Cronbach's alpha; Reliability; CR= Composite Reliability; AVE= Average Variance Extracted

4.3 Discriminant Validity

Discriminant validity guarantees that distinct elements within the research do not overlap. It assesses whether constructs that are not supposed be connected are indeed to unrelated. Referring to Table 3. the variables (communications, competence/value measurement. structure/ governance, partnership, technology scope & architecture, skills, IT flexibility, and institutional performance) exhibited strong and positive correlations, as all variables achieved r-values greater than 0.4. The recorded values for the variables ranged from 0.714 to 0.879.

The measurement model of the study is depicted in Fig. 2. Building upon the preceding discussion, it can be affirmed that the measurement is valid for subsequent analysis, in accordance to recommendations of [21].

4.4 Hypothesis Testing (Direct Effect and Moderation Effect)

Hypothesis testing is employed to determine whether the null hypothesis, which suggests no difference or no effect, should be accepted or rejected. If the null hypothesis is rejected, it implies that the research hypothesis can be accepted. Conversely, if the null hypothesis is

accepted, it indicates that the research hypothesis is rejected.

In this study, the bootstrapping option was employed to assess the significance of structural paths, following the approach suggested by Hair et al. [22]. This technique involves generating numerous subsamples, which serve as replacements for the original samples, in order to test the significance of coefficients. Fig. 3 illustrates the structural model after bootstrapping, drawing on the works of Hair et al.

[21], and Sarstedt et al. [23]. However, in this particular study, two types of hypothesis testing were employed: direct effect testing and moderation effect testing.

4.4.1 Hypothesis testing (direct effect)

The direct effect test was employed in the study to investigate the relationships between the independent variables and the dependent variable. Based on the research hypotheses and the findings presented in Table 4.

Table 3. Results of discriminant validity by Fornell-Larcker criterion

	С	CVM	SG	Р	TSA	S	ITF	IP
Communications	0.871							
Competence / Value measurement	0.193	0.879						
Structure / Governance	0.618	0.023	0.843					
Partnership	0.368	0.319	0.009	0.714				
Technology Scope & Architecture	0.424	0.674	0.117	0.172	0.836			
Skills	0.117	0.372	0.575	0.011	0.063	0.784		
IT Flexibility	0.107	0.058	0.653	0.073	0.274	0.133	0.816	
Institutional Performance	0.107	0.608	0.563	0.761	0.754	0.193	0.716	0.859

Source: SmartPLS V.3.9 output prepared by the authors (2023)

Note: C; communications, CVM; competence/value measurement, SG; structure/governance, P; partnership, TSA; technology scope & architecture, S; skills, and IP; institutional performance

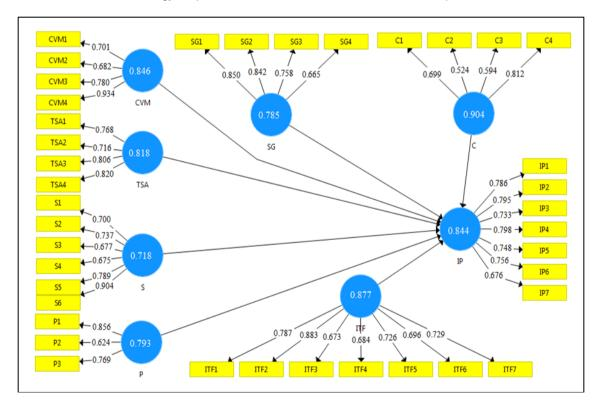


Fig. 2. Measurement model of the study

Source: SmartPLS V.3.9 output prepared by the authors (2023)

Note: C; communications, CVM; competence/value measurement, SG; structure/governance, P; partnership, TSA; technology scope & architecture, S; skills, and IP; institutional performance

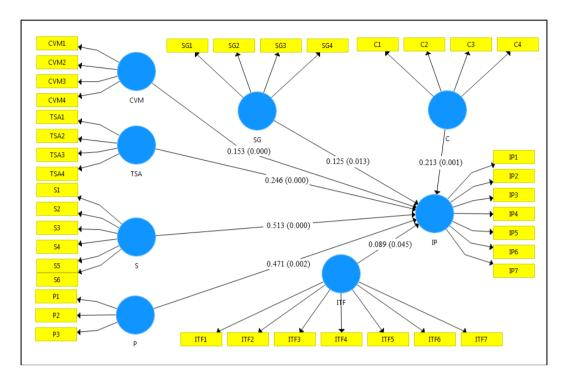


Fig. 3. Structural model of the study

Source: SmartPLS V.3.9 output prepared by the authors (2023)

Note: C; communications, CVM; competence/value measurement, SG; structure/governance, P; partnership, TSA; technology scope & architecture, S; skills, and IP; institutional performance

Table 4. Summary of the direct effect

Paths	Beta	SD	T Values >1.96	P Values <0.05
C -> IP	0.213	0.046	3.768	0.001
CVM -> IP	0.153	0.086	4.554	0.000
SG -> IP	0.125	0.043	1.995	0.013
P -> IP	0.471	0.137	5.326	0.002
TSA -> IP	0.246	0.107	8.121	0.000
S -> IP	0.513	0.227	11.138	0.000

Source: SmartPLS V.3.9 output prepared by the authors (2023)

Note: C; communications, CVM; competence/value measurement, SG; structure/governance, P; partnership, TSA; technology scope & architecture, S; skills, and IP; institutional performance

The findings in Table 4 indicate that all the variables have positive and significant associations with higher education institutional performance in Zayed University; the following conclusions were drawn:

- H1. Communications exhibited a positive and significant relationship with institutional performance, with a beta coefficient of 0.213, T-values of 3.768, and a P-value of 0.001.
- H2. Competence/ value measurement demonstrated a positive and significant relationship with institutional performance, with a beta coefficient of 0.153, T-values of 4.554, and a P-value of 0.000.
- H3. Structure/governance showed a positive and significant relationship with institutional performance, with a beta coefficient of 0.125, T-values of 1.995, and a P-value of 0.013.
- H4. Partnership displayed a positive and significant relationship with institutional performance, with a beta coefficient of 0.471, T-values of 5.326, and a P-value of 0.002.
- H5. Technology scope & architecture indicated a positive and significant relationship with institutional performance, with a beta coefficient of 0.246, T-values of 8.121, and a P-value of 0.000.

H6. Skills exhibited a positive and significant relationship with institutional performance, with a beta coefficient of 0.513, T-values of 11.138, and a P-value of 0.000.

4.4.2 Hypothesis testing (moderation effect)

This section presents the results of the moderation effect test, wherein the moderating effect of IT flexibility on the relationships between communication, competence/value measurement, structure/governance, partnership, technology scope & architecture, and skills, and higher education institutional performance at Zayed University was examined using the PLS-SEM methodology. Table 5 displays the outcomes of the moderation effects (indirect effects).

Furthermore, the following findings were derived from the results obtained in Table 5 and Fig. 4 on the relationship between IT flexibility higher education institutional performance at Zayed University:

- H7. IT flexibility has a low moderation effect on the relationship between communications and institutional performance (Beta = 0.428, T-value = 5.706, and P-value = 0.000).
- H8. IT flexibility has a low moderation effect on the relationship between competence/value measurement and institutional performance (Beta = 0.319, T-value = 2.198, and P-value = 0.004).
- H9. IT flexibility has a low moderation effect on the relationship between structure/governance and institutional performance (Beta = 0.309, T-value = 2.523, and P-value = 0.003).
- H10. IT flexibility has a low moderation effect on the relationship between partnership and institutional performance (Beta = 0.129, T-value = 3.156, and P-value = 0.000).
- H11. IT flexibility has a low moderation effect on the relationship between technology

scope & architecture and institutional performance (Beta = 0.235, T-value = 4.728, and P-value = 0.009).

H12. IT flexibility has a low moderation effect on the relationship between skills and institutional performance (Beta = 0.246, T-value = 3.142, and P-value = 0.000).

Several tests and analyses were conducted to analyse the reliability, validity, and demographic backgrounds of the participants in this study, as well as to examine the research hypotheses and compare them with previous studies. The direct effect test revealed positive and significant relationships between various factors and higher education institutional performance at Zayed University. For example, there was a positive and significant relationship between communications (beta = 0.213, T-values = 3.768, P-values = 0.001), competence/value measurement (beta = 0.153, T-values = 4.554, P-values = 0.000), structure/governance (beta = 0.125, T-values = 1.995, P-values = 0.013), partnership (beta = 0.471, T-values = 5.326, P-values = 0.002), technology scope & architecture (beta = 0.246, T-values = 8.121, P-values = 0.000), and skills (beta = 0.513, T-values = 11.138, P-values = 0.000).

The moderation test showed that IT flexibility had a low moderation effect on the relationship between the aforementioned factors and higher education institutional performance in Zayed University. IT flexibility exhibited moderation effects for communications (beta = 0.428, Tvalue 5.706, P-value 0.000),competence/value measurement (beta = 0.319. 2.198. P-value T-value = 0.004). structure/governance (beta = 0.309, T-value = 2.523, P-value = 0.003), partnership (beta = 0.129, T-value = 3.156, P-value = 0.000), technology scope & architecture (beta = 0.235, T-value = 4.728, P-value = 0.009), and skills (beta = 0.246, T-value = 3.142, P-value = 0.000).

Table 5. Moderation testing (indirect effect)

Moderation paths	Beta	SD	T-value	P Values
C * ITF -> IP	0.428	0.117	5.706	0.000
CVM * ITF -> IP	0.319	0.309	2.198	0.004
SG * ITF -> IP	0.309	0.122	2.523	0.003
P * ITF -> IP	0.129	0.043	3.156	0.000
TSA * ITF -> IP	0.235	0.057	4.728	0.009
S * ITF -> IP	0.246	0.094	3.142	0.000

Source: SmartPLS V.3.9 output prepared by the authors (2023)

Note: C; communications, CVM; competence/value measurement, SG; structure/governance, P; partnership, TSA; technology scope & architecture, S; skills, and IP; institutional performance

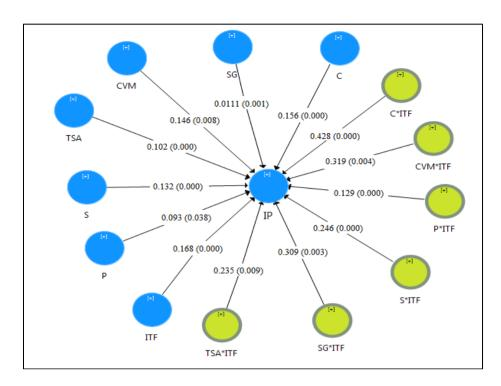


Fig. 4. Moderation testing

Source: SmartPLS V.3.9 output prepared by the authors (2023)

Note: C; communications, CVM; competence/value measurement, SG; structure/governance, P; partnership,
TSA; technology scope & architecture, S; skills, and IP; institutional performance

This result aligns with previous studies that consider IT alignment as a contributing factor to institutional performance [4.9.10]. Antecedents or "alignment" that contribute to effective IT alignment have been identified [12,24]. IT alignment differs between general business companies and HEIs, and the indicators for effective IT alignment also vary based on the organisation's type and context. When measuring performance in HEIs, both academic managerial dimensions should **ICT** considered. including infrastructure. academic efficiency, publications. and effectiveness [15,17,18,24,25].

alignment significantly contributes organisational effectiveness and efficiency through the adoption and use of IT [19]. Effective idea sharing and understanding of successful initiatives are important alignment enablers, while a lack of business technology and respect for IT can be inhibitors [26]. Communication, service levels, post-project reviews, and collaboration between IT and business divisions also play key roles in IT alignment [24]. Metrics and dashboards are used to measure business functions, including end-user satisfaction and development efficacy [24]. application governance, including ethics, risk management,

compliance, and administration, is essential for alignment [27]. Interaction and collaboration between business and IT groups, with a shared vision, are crucial for mature alignment [26]. IT skills and flexibility are important for competitive advantage, and the resource approach and IT flexibility perspective are relevant in explaining the implications of IT flexibility [28,29,30].

5. CONCLUSION

This study has achieved its objectives by examining the impact of IT alignment components on the institutional performance of higher education institutions (HEIs) in the UAE. The research focused on the UAE's educational landscape, considering the country's evolving technological background in HEIs. The findings revealed positive and significant relationships between various IT alignment factors and institutional performance at Zayed University. While IT alignment has been extensively studied in the industries, there is a lack of research in the context of higher education, especially in developing countries like the UAE. The study highlights the importance of IT alignment skills and the role of IT flexibility in moderating the relationship between IT alignment factors and institutional performance. Furthermore, the study contributes to the IT literature by demonstrating the interplay between senior management's IT competency, IT-business alignment. performance. The findings have practical implications for universities, emphasising the need for effective IT alignment mechanisms and executive IT expertise to drive IT business synergy and enhance performance. However, it is important to acknowledge the limitations of the study, such as potential biases and the need to consider other situational factors influencing institution performance. Future research holds the promise of delving deeper into the facets illuminated by this study and advancing the realm of IT-business alignment theories and practices. The implications of the research findings are reflected in a series of recommendations that carry significant potential for driving positive change within higher education institutions. These recommendations encompass enhancing educational quality through strategic insights, fortifying communication systems to foster effective alignment, promoting accountability through objective assessments, and reinforcing IT alignment by means of capacity development and collaborative partnerships with pertinent stakeholders such as industry connections, alumni networks, and research organizations. By extending the study's groundwork, research has the opportunity to refine these aspects and contribute to the transformative growth of higher education institutions through well-informed strategies that align technology, goals, and broader institutional business objectives. Overall, this study contributes to the understanding of IT alignment and its implications for institutional performance in the UAE's higher education sector.

COMPETING INTERESTS

Authors have declared that no competing interests exist.

REFERENCES

- 1. De Wit H, Altbach PG. Internationalization in higher education: Global trends and recommendations for its future. Policy Reviews in Higher Education. 2021;5(1): 28–46.
- Dehtjare J,Djakona V, Lapaine T, Riaschenko V. Changing approach to the development of higher education in Latvia: key drivers. Management Theory and Studies for Rural Business and Infrastructure Development. 2022;44(1): 13-19.

- Shrivastava R. Role of Artificial Intelligence in Future of Education. International Journal of Professional Business Review. 2023;8(1):e0840.
- 4. Alasiri N, AlKubaisy Z. Exploring the role of leadership, work environment, it alignment and company performance on the digital transformation: a study on the private sector companies in western region, Saudi Arabia. International Journal of Professional Business Review. 2022;7 (2):e0500.
- 5. Ashour S. Quality higher education is the foundation of a knowledge society: Where does the UAE stand? Quality in Higher Education. 2020;26(2):209-223.
- Saji BS, Nair AR. Effectiveness of innovation and entrepreneurship education in UAE higher education. Academy of Strategic Management Journal. 2018; 17(4):1-12.
- 7. Majdalawieh M, Antero M, MT ubaishat A. A new innovative undergraduate degree program in enterprise computing at zayed university: Successes, challenges and future directions. Amity Journal of Training and Development. 2017;1(1):46–57.
- 8. Al-Hamad M, Mbaidin H, AlHamad A, Alshurideh M, Kurdi B, Al-Hamad N. Investigating students behavioral intention to use mobile learning in higher education in UAE during Coronavirus-19 pandemic. International Journal of Data and Network Science. 2021;5(3):321-330.
- 9. Byrd TA, Lewis BR, Bryan RW. The leveraging influence of strategic alignment on IT investment: An empirical examination. Information & Management. 2006;43(3):308-321.
- Kearns GS, Sabherwal R. Strategic alignment between business and information technology: A knowledgebased view of behaviors, outcome, and consequences. Journal of management information systems. 2006;23(3):129-162.
- Al-Busaidi KA, Al-Muharrami S. Beyond profitability: ICT investments and financial institutions performance measures in developing economies. Journal of Enterprise Information Management. 2021; 34(3):900-921.
- 12. Chan YE, Sabherwal R, Thatcher JB. Antecedents and outcomes of strategic IS alignment: An empirical investigation. IEEE Transactions on Engineering Management. 2006;53(1):27-47.
- 13. Younis JA, Al-Tulaibawi FA, Al-Tameemi AA, Massoud M, Hejase HJ, Hejase AJ. E-

- Learning and its Influence on Enhancing the University Performance During the Outbreak of the Corona Pandemic. International Journal of Professional Business Review. 2023;8(5):e02057.
- Sha X, Chen J, Teoh SY. The dynamics of IT-business strategic alignment: Evidence from healthcare information systems implementation. Information Technology & People. 2020;33(5):1465-1488.
- 15. Wan TS, Senathirajah AR BS, Haque R, Connie G. A Structured Equation Modelling Study on Factors Influencing Students Choices of Private Institutions of Higher Education. International Journal of Professional Business Review. 2023;8(5): e01501.
- 16. Pucciarelli F, Kaplan A. Competition and strategy in higher education: Managing complexity and uncertainty. Business Horizons. 2016;59(3):311-320.
- 17. Castillo-Merino D, Serradell-López E. An analysis of the determinants of students performance in e-learning. Computers in Human Behavior. 2014;30:476-484.
- 18. De Boer HF, Enders J, Leisyte L. Public sector reform in Dutch higher education: The organizational transformation of the university. Public Administration. 2007;85 (1):27-46.
- 19. Lindsay AW. Institutional performance in higher education: The efficiency dimension. Review of Educational Research. 1982;52(2):175-199.
- 20. Sampath Kumar BT, Manjunath G. Internet use and its impact on the academic performance of university teachers and researchers: A comparative study. Higher Education, Skills and Work-based Learning. 2013;3(3):219-238.
- 21. Hair JF, Sarstedt M, Ringle CM. Rethinking some of the rethinking of partial least squares. European Journal of Marketing. 2019;53(4):566-584.
- 22. Hair Jr JF, Sarstedt M, Ringle CM, Gudergan SP. Advanced issues in partial least squares structural equation modeling. Sage Publications; 2017.

- Sarstedt M, Ringle CM, Hair JF. Partial least squares structural equation modeling. In Handbook of market research. Cham: Springer International Publishing; 2021; 587-632.
- 24. Byungura JC. Improving IT integration for higher education institutional performance: Towards a contextualised IT-institutional alignment model. Doctoral dissertation, Department of Computer and Systems Sciences, Stockholm University; 2019.
- Nordin MN, Hamdan IF, Noor FM, Ali S, Magiman MM, Yusof NM, Tajuddin NII. The Implementations of Technology in Special Education Classrooms Based Project. International Journal of Professional Business Review. 2023;8(5): e01444.
- 26. Byungura JC, Hansson H, Kharunaratne T. User perceptions on relevance of a learning management system: An evaluation of Behavioural intention and usage of SciPro system at University of Rwanda. In EDEN Conference Proceedings. 2015;1: 548-562.
- 27. Kassab EÅ, Nordin N, Amlus MH, Ahmad B. Entrepreneurship and SMEs: A bibliometric analysis amidst COVID-19 Crisis. Journal of Economics, Management and Trade. 2022;28(10):42–57.
- 28. Song H, Zhu F, Klakegg OJ, Wang P. Relationship between contractual flexibility and contractors cooperative behavior. International Journal of Managing Projects in Business. 2018;11(2):382-405.
- Hess J. Flatten T. Strategic flexibility in 29. turbulent times: Impact of **CEOs** willingness and permission to change. In Strategic Responsiveness and Adaptive Organizations: New Research Frontiers in International Strategic Management. Publishing Limited. Emerald Bingley. 2019:9-24.
- 30. Huang YF, Lu LH. The differentiated and ambidextrous influence of network flexibility on exploratory and exploitative partnership formations. International Journal of Physical Distribution & Logistics Management. 2020;50(6):577-599.

© 2023 Alobthani et al.; This is an Open Access article distributed under the terms of the Creative Commons Attribution License (http://creativecommons.org/licenses/by/4.0), which permits unrestricted use, distribution, and reproduction in any medium, provided the original work is properly cited.

Peer-review history:
The peer review history for this paper can be accessed here:
https://www.sdiarticle5.com/review-history/105399